



# EXTREMA 15MM 18MM

800X2400MM





#### It's AMALGAMATION of PURE SOUL, MAGICAL BODY, FINEST SKIN


In Extrema, we have created homogeneous construct of tiles that fit heterogeneous surfaces.

In order to create such a tile, we invented new process which we call



(Homogeneous Construct Process)

In this process, all dimensions of tiles are covered instead of just the top.







# OUTSTANDING COMBINATION OF STRENGTH & BEAUTY











## MAXIMIZE YOUR ASPIRATION

Classic slabs for classic applications.

800x2400MM

#### C C THALAM<sup>™</sup> Abrand of G¦O

The great selection for finishes and shades, which provide the amalgamation of extraordinary surface and designs which enhance your home and work ambience. Excellent, versatile raw materials create a new form to surfaces, offering versatile solutions to those who wish to live in naturally elegant environments and feel urban luxury.



### FEATURES THAT MAKE US AWESOME


#### SCRATCH RESISTANT





**FROST RESISTANT** 

#### FIRE RESISTANT





**GERM PROOF** 



#### STAIN RESISTANT





WATER RESISTANT



## **APPLICATIONS** THAT MAKE YOU EXCLAIM 'WOW'



**KITCHEN TOPS COUNTER TOPS** 



**WORK DESK** 



**STAIR CASES** 



FURNITURE





WINDOW **DOOR SILL** 



**HEAVY TRAFFIC AREA** 



# EXTREMA CRYSTAL S E R I E S – 800X2400MM –

#### POLISHED MATT









**CRYSTAL NANO BLACK** 









**CRYSTAL NANO WHITE** 

THICKNESS 15mm 18mm FINISH Polished










#### **CRYSTAL NANO BLACK**









**CRYSTAL NANO IVORY** 








#### **CRYSTAL NANO JAISALMER**









**CRYSTAL NANO WALNUT** 










**CRYSTAL NANO BROWN** 










**CRYSTAL** MATT WHITE





#### THICKNESS 15mm **FINISH Matt**





**CRYSTAL MATT BLACK** 





#### **FINISH Matt** THICKNESS 15mm





**CRYSTAL MATT GREY** 



#### THICKNESS 15mm FINISH Matt







**CRYSTAL** MATT BROWN

THICKNESS 15mm FINISH Matt









#### **CRYSTAL** CLASSIC WHITE

THICKNESS 15mm **FINISH Polished** 





# EXTREMA S T O N E S E R I E S – 800X2400MM –

#### POLISHED MATT






### 800X2400MM STONE



**CRYSTAL STONE BIANCO** 







## 800X2400MM STONE



**CRYSTAL STONE NERO** 










#### 800X2400MM STONE



**CRYSTAL STONE GRIS** 






THICKNESS 15mm **FINISH Polished** 




# EXTREMA ICE SERIES – 800X2400MM –

#### POLISHED MATT





#### 800X2400MM | ICE



ICE WHITE

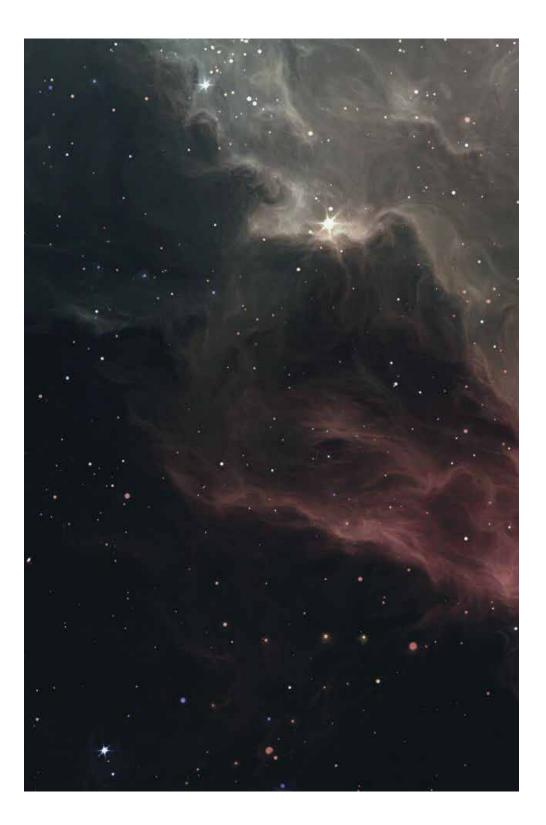






# EXTREMA COSMIC SERIES – 800X2400MM –

#### POLISHED MATT








**COSMIC GREY** 

THICKNESS 15mm **FINISH Polished** 



 $\overline{\langle}$ 





#### **COSMIC CREMA**









**COSMIC BROWN** 



 $\langle \rangle$ 



THICKNESS 15mm **FINISH Polished** 






**COSMIC ALMOND** 










#### **COSMIC WALNUT**









#### **COSMIC BLACK**








# EXTREMA PEBBLE SERIES – 800X2400MM –

#### $\mathsf{CARVING}$





#### 800X2400MM PEBBLE



#### **PEBBLE BLACK**

THICKNESS 15mm FINISH Carving







### 800X2400MM PEBBLE



**PEBBLE GREY** 

THICKNESS 15mm FINISH Carving








34



800X2400MM PEBBLE



**PEBBLE WHITE** 

THICKNESS 15mm FINISH Carving








# EXTREMA SPARKLE SERIES – 800X2400MM –

#### MATT-GLOSS EFFECT








#### **SPARKLE WHITE**

THICKNESS 15mm FINISH Gloss Effect









**SPARKLE GREY** 

THICKNESS 15mm FINISH Gloss Effect









**SPARKLE BLACK** 





#### THICKNESS 15mm FINISH Gloss Effect





**SPARKLE BROWN** 

THICKNESS 15mm FINISH Gloss Effect








# EXTREMA MARBLE SERIES – 800X2400MM –

#### POLISHED







**AUSTRAL GOLD** 











**BLACK MARQUINA** 






**FINISH Polished** THICKNESS 15mm



























#### **VOLGA BLUE**












#### AMAZON BLUE












#### **EMPERADOR GOLD**









**SILVER PORTORO** 









**PORTORO ARGENTO** 

THICKNESS 15mm FINISH Polished








50






**BLACK PEARL** 










#### **BLACK WOOD**












**BLUE PEARL** 









**GRAPHITE BLUE** 










**ABSOLUTE WHITE** 









**BIANCO PEARL** 









**CALACATTA BIANCO** 







**CALACATTA BORGINI** 













#### **ALPS STATUARIO**










CALACATTA CLASSICO









CALACATTA PEARL









CALACATTA VENATO









#### **ROMAN STATUARIO**

**FINISH Polished** THICKNESS 15mm





#### **APPLICATION AREA**



WORK DESK



£

**DINING TABLE** 



FURNITURES



WASH BASIN



TABLE TOP



**STEP & RISER** 



**KITCHEN UNIT TOP** 



WINDOW/ DOOR SILL



FLOORING HEAVY TRAFFIC AREA

#### **EDGE PROFILES**



#### **TECHNICAL SPECIFICATION**

| CHARACTERISTICS             | STANDARD AS PER<br>ISO-13006/En14411 GROUP | VALUES           | TEST METHOD    |  |
|-----------------------------|--|------------------|----------------|--|
| REGULATORY PROPERTIES       |  |                  |                |  |
| Deviation in Length & Width | 0.50%                                      | 0.20%            | ISO - 10545-2  |  |
| Deviation in Thickness      | 0.50%                                      | 0.50%            | ISO - 10545-2  |  |
| Straightness of Sides       | 0.50%                                      | 0.20%            | ISO - 10545-2  |  |
| Rectangularity              | 0.50%                                      | 0.20%            | ISO - 10545-2  |  |
| Surface Flatness            | 0.50%                                      | 0.20%            | ISO - 10545-2  |  |
| Color Difference            | Unaltered                                  | No Change        | ISO - 10545-16 |  |
| Glossiness                  | As per Mfg.                                | >90%             | Glossmeter     |  |
|                             | STRUCTURA                                  | L PROPERTIES     |                |  |
| Water Absorption            | <0.05%                                     | <0.05%           | ISO - 10545-3  |  |
| Apparent Density            | >2.00 g/cc                                 | >2.10 g/cc       | DIN 51082      |  |
|                             | MASSIVE MECHAN                             |                  |                |  |
| Modulus of Repture          | Min 35N/MM2                                | Min 42N/MM2      | ISO - 10545-4  |  |
| Breaking Strength           | Min. 1300 N                                | Min. 2800 N      | ISO - 10545-4  |  |
| Impact Resistance           | As per Mfg.                                | Min. 0.75        | ISO - 10545-5  |  |
|                             | SURFACE MECHAI                             | NICAL PROPERTIES |                |  |
| Surface Abrasion Resistance | As per Mfg.                                | Min. class 3     | ISO - 10545-7  |  |
| Moh's Hardness              | As per Mfg.                                | Min. class 4     | EN 101         |  |
|                             | THERMO HYGROM                              |                  |                |  |
| Frost Resistance            | No Damage                                  | No Damage        | ISO - 10545-12 |  |
| Thermal Shock Resistance    | No Damage                                  | No Damage        | ISO - 10545-09 |  |
| Moisture Expansion          | Nil  | Nil              | ISO - 10545-10 |  |
| Thermal Expansion           | Max 9.0x10 -6                              | Max 6.5x10 -6    | ISO - 10545-08 |  |
| Crazing Resistance          | As per Mfg.                                | Min 10 Cycle     | ISO - 10545-1  |  |
|                             | CHEMICAL                                   | PROPERTIES       |                |  |
| Chemical Resistance         | No Damage                                  | No Damage        | ISO - 10545-13 |  |
| Stain Resistance            | Resistant                                  | Resistant        | ISO - 10545-14 |  |
|                             | SAFETY P                                   | ROPERTIES        |                |  |
| Slip Resistance             | As per Mfg.                                | >0.40            | ISO - 10545-17 |  |
| Fire Resistance             | As per Mfg.                                | Fire Proof       | N.A.           |  |
|                             |  |                  |                |  |
|                             |  |                  |                |  |

TILE SIZE

800 X 2400



|   | THICKNESS<br>(approx.) | NO. OF TILES/BOX | WEIGHT/BOX<br>(approx.) | COVERAGE AREA |
|---|------------------------|------------------|-------------------------|---------------|
| ) | 15 MM                  | 1 Pc             | 70 Kg.                  | 20.67 Sq.Ft   |
|   | 18 MM                  | 1 Pc             | 81 Kg.                  | 20.67 Sq.Ft   |



# $\mathbf{T} \mathbf{H} \mathbf{A} \mathbf{L} \mathbf{A} \mathbf{M}^{\mathsf{T}}$ A brand of G(C)

49/1A, 1B2&2B, Senkottai Vilakku, Sivagangai Road, Madurai, Tamilnadu, India - 625020. ☐ +91 7711 925925 ⊠ contactus@giothalam.com @www.giothalam.com